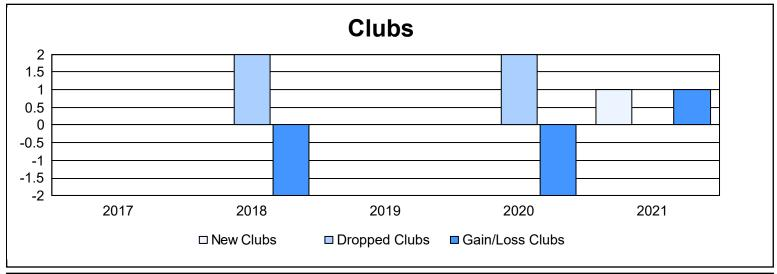
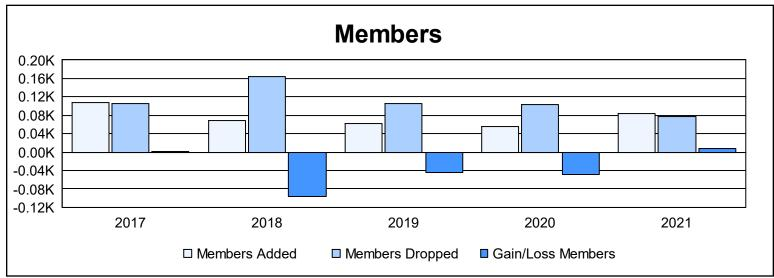
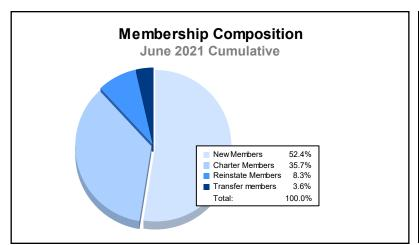
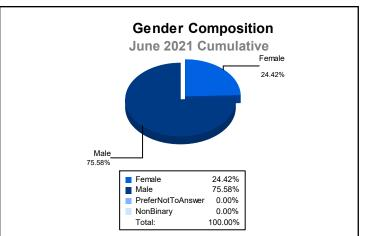
District 1 H As of June 2021 Cumulative

Year	New Clubs	Dropped Clubs	Gain/ Loss Clubs	New Members	Charter Members	Reinstate Members	Transfer Members	Total Member Added	Total Members Dropped	Gain/ Loss Members
2016-2017	0	0	0	101	0	2	5	108	106	2
2017-2018	0	2	-2	52	1	12	3	68	164	-96
2018-2019	0	0	0	49	0	9	3	61	106	-45
2019-2020	0	2	-2	42	0	8	5	55	103	-48
2020-2021	1	0	1	44	30	7	3	84	77	7
Average	0	1	-1	58	6	8	4	75	111	-36









MBR0065 Page 2 of 2 5/10/2022 2:53:35AM